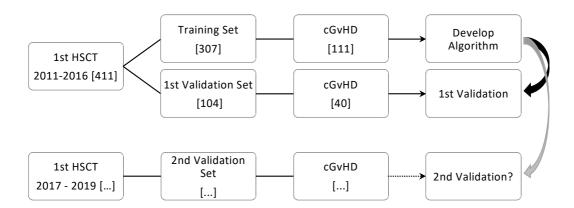
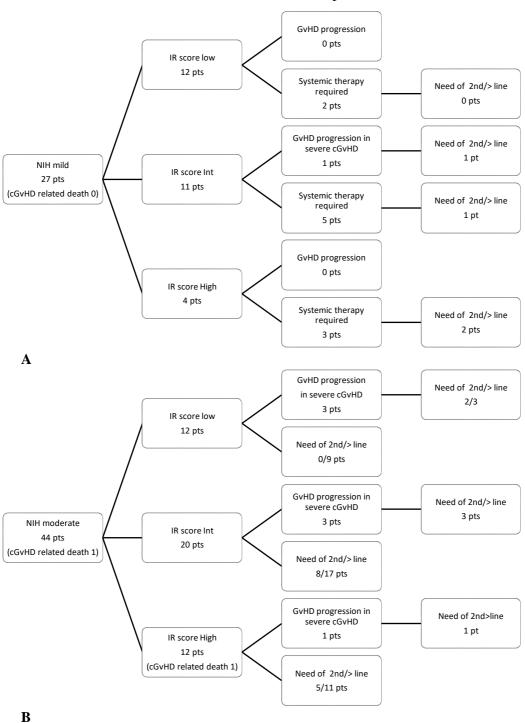
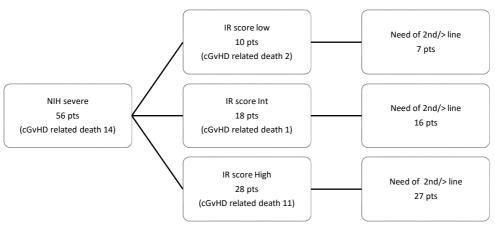
Supplementary Material

 $\textbf{Supplementary Figure 1} \text{ -} Scheme of algorithm development and validation}$



Supplementary Figure 2 – Stratification of patients (training cohort + validation cohort) according to NIH consensus and IR score risk. Panel A patients classified with mild NIH cGvHD. Panel B patients classified with moderate NIH cGvHD. Panel C patients classified with severe NIH cGvHD.





C