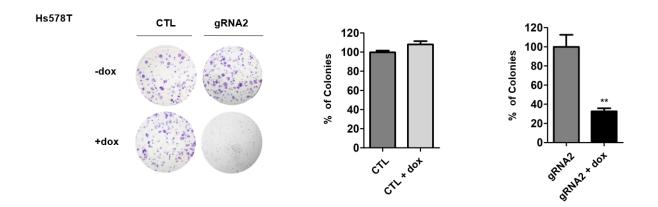
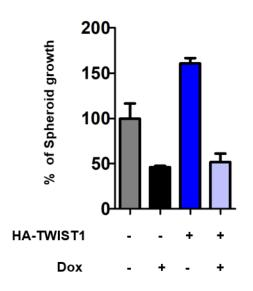
SUPPLEMENTARY INFORMATION

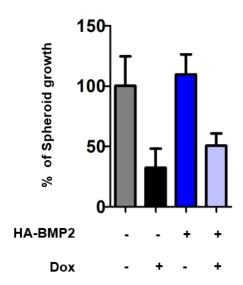
ANLN ENHANCES TRIPLE-NEGATIVE BREAST CANCER STEMNESS THROUGH
TWIST1 AND BMP2 AND PROMOTES ITS SPHEROID GROWTH



Supplementary Figure 1. ANLN depletion suppresses colony formation in Hs578T cells.

Hs578T cells expressing tet-on ANLN were treated or CTL gRNA were treated with dox (100 ng/ml) for 7 days. Cells were then cultured for colony formation assay for 10 days. Representative images are shown. Colony number was counted and depicted in bar graph. Error bars, mean \pm SEM of 3 independent experiments. ***, p < 0.001.





Supplementary Figure 2. TWIST1 and BMP2 do not rescue spheroid growth of ANLN-depleted cells.

BT549 cells expressing HA-twist1, HA-bmp2 or control vector were infected with tet-on ANLN gRNA1. Cells were treated with dox (100 ng/ml) for 7 days, and then cultured in 3D for 7 to 9 days followed by 3D cell titer-Glo assay. Bar graphs depict relative spheroid growth of BT549. Error bars, mean \pm SEM of 2 independent experiments. *, p < 0.05.