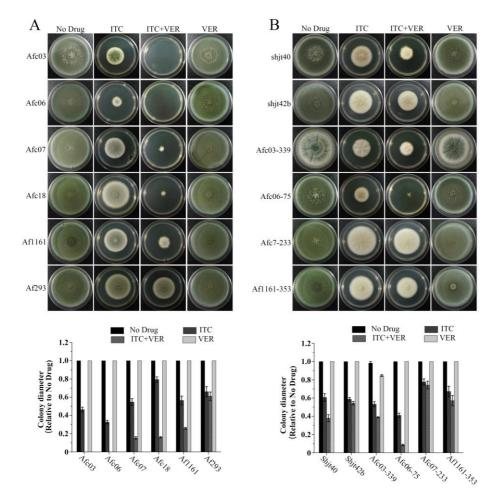
Supplement data

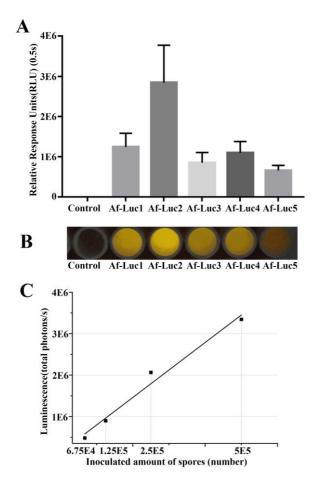
Supplementary Fig S1 VER improves the growth inhibition of ITC on agar plates against *A. fumigatus*.



Testing of growth inhibition on agar plates by itraconazole (ITC) (0.1 μ g/ml) with verapamil (VER) (200 μ g/ml for A and 600 μ g/ml for B) against ITC-susceptible (A) and ITC-resistant (B) *A. fumigatus* isolates.

	MIC (µg/ml)				ITC-VER Interaction	
Strains	Single		Combined		TTC-VER Interaction	
	ITC V	VER	ITC	VER	FICI	Interpretation
Af1161	0.25	>9600	0.0625	5 40	0.254	SYN
Afl161-AEC	Q 0.25	>9600	0.0625	5 40	0.254	SYN
Af1161-Luc	2 0.25	>9600	0.062	5 40	0.254	SYN

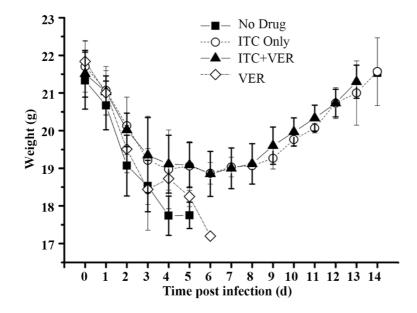
Supplementary Table S1 Drug interaction evaluation of A. fumigatus strains.



Supplementary Fig S2 Bioluminescence of the luciferase reporter strains.

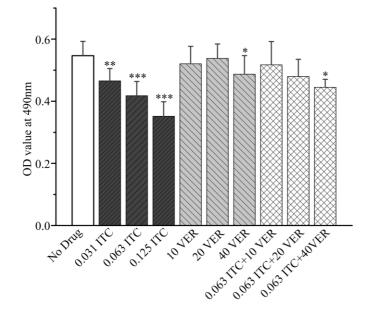
A and B. Comparison of light emission (A) and visual observation (B) of Af1161 (as control) and five reporter *A. fumigatus* strains carrying the codon-optimized luciferase gene. The respective strain was inoculated in a white 96-well plate with 2.5×10^5 conidia for 12 h at 37°C. Luminescence was assayed using a microplate reader after adding D-luciferin. Average values of three independent replicates are shown with SD error bars.

C. Correlation of bioluminescence and inoculated amount of Af-Luc2 spores using the IVIS Lumina XR system. Average values of three independent replicates are shown with SD error bars. Supplementary Fig S3 Body weight monitoring of therapy efficacy.



Average values (N=10) are shown with SD error bars.

Supplementary Fig S4 Effect of ITC and VER (µg/ml) on inhibition of biofilm formation of Afc03 strain.



ITC alone was inhibitory at 0.031-0.125 µg/ml compared to the No Drug control (left bar).(**, p < 0.01, ***, p < 0.001). VER(40 µg/ml) alone inhibited *Aspergillus* biofilm formation (seventh bar from left) (*, p < 0.05). ITC (0.063 µg/ml)+VER (40 µg/ml) was also inhibitory, as shown in tenth bar from left (*, p < 0.05). However, no detectable difference was found in VER (40 µg/ml) alone and ITC (0.063 µg/ml)+VER (40 µg/ml).